

REALISTIC STREAKING. REAL BEAUTY.

Trex Transcend[®] Lineage[™], Trex Transcend[®] Tropicals and Trex Enhance[®] Naturals feature rich, multi-tonal streaking inspired by nature, resulting in subtle variety board-to-board. This means, no matter which color you choose, no two decks will look the same.

FOLLOW OUR TIPS TO CREATE A ONE-OF-A-KIND DESIGN

LAY THEM OUT Arrange the deck boards on site before

2

1

MATCH DARKS TO LIGHTS

installing them to visualize the final look.

Pay special attention to board-by-board color and streak variation. For an organic aesthetic, line up heavier streaks and darker tones next to lighter streaks and tones.




4

KNOW YOUR DESIGN OPTIONS


Maximize time and resources with a standard parallel deck pattern. Or for luxurious flair, consider a herringbone, chevron, parquet or picture frame design.

INSTALL WITH HIDDEN FASTENERS

To admire every tone to its fullest, install grooved-edge decking with Trex Hideaway[®] Hidden Fastening System for a clean, screw-free appearance.



FIND THE MULTI-TONAL COLOR FOR YOU
















© 2023 Trex Company, Inc. All rights reserved. Trex[®], the Trex logo, Trex Transcend[®], Lineage[®], Trex Enhance[®] and Trex Hideaway[®] are either federally registered trademarks, trademarks or trade dress for Trex Company, Inc. Winchester, Virginia or its licensees.